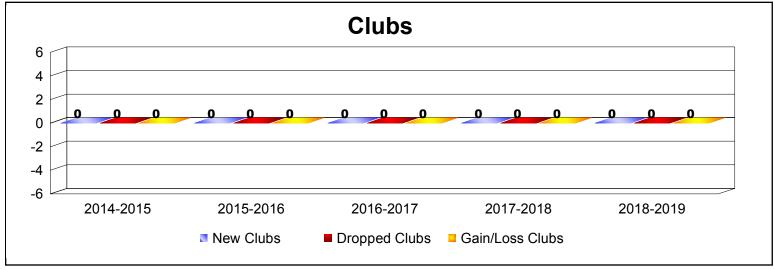
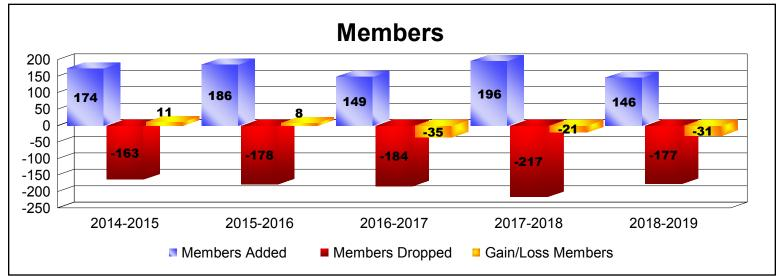
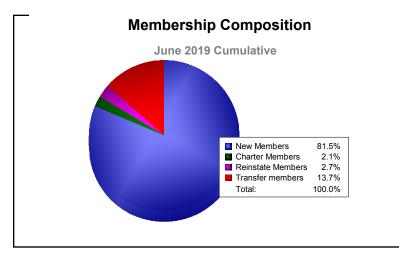
District 104 E

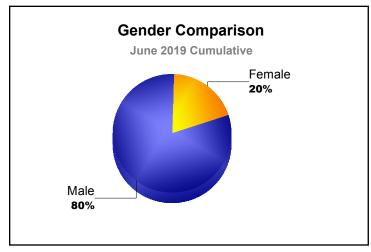
As of June 2019 Cumulative

Year	New Clubs	Dropped Clubs	Gain/ Loss Clubs	New Members	Charter Members	Reinstate Members	Transfer Members	Total Member Added	Total Members Dropped	Gain/ Loss Members
2014-2015	0	0	0	153	2	1	18	174	-163	11
2015-2016	0	0	0	153	16	3	14	186	-178	8
2016-2017	0	0	0	138	0	6	5	149	-184	-35
2017-2018	0	0	0	140	7	2	47	196	-217	-21
2018-2019	0	0	0	119	3	4	20	146	-177	-31
Average	0	0	0	141	6	3	21	170	-184	-14









MBR0065 Page 1 of 1 10/3/2019 3:10:49PM